

NOTES:

1. ELBOW/CONDUIT IS PVC COATED ALUMINUM PIPE.

2. BLUE URETHANE COATING ON INTERIOR OF CONDUIT, .002" (2 MIL) NOMINAL.

3. PVC COATING ON EXTERIOR OF CONDUIT, .040" (40 MIL) MINIMUM.

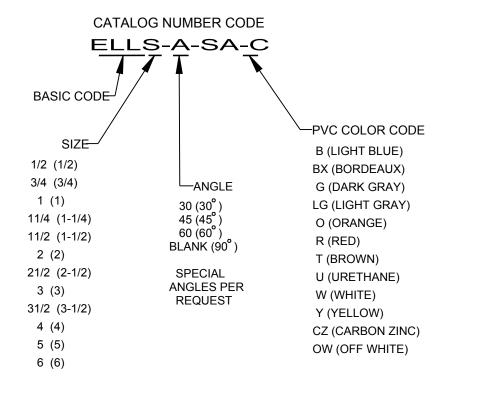
4. BLUE URETHANE COATING OVER THREADS.

5. COLOR CODED THREAD PROTECTORS ON EACH END.

GENERAL NOTES				Thomas&Betts
 ALL DIMENSIONS ARE FOR REFERENCE ONLY. DIMENSIONS IN BRACKETS [] ARE IN METRIC UNITS. 	www.tnb.com A Member of the ABB Group			
	DESCRIPTION: PVC COATED STANDARD ELBOW			
REVISIONS		IED ST	ANDARI	J ELBOW
1 SEE ERN 2018670 FOR APPROVAL SIGNATURES & RELEASE DATE. PROJECT NO: 087M001467				
	ORIGINAL PROJECT NO / (ERN NO)	SHEET NO:	REV. NO:	DRAWING NO:
	RM401877 / (2011409)	1 OF 3	1	WSD-000552

THIS DRAWING IS INTENDED FOR DESCRIPTIVE PURPOSES ONLY. AND THE RIGHT IS RESERVED TO DEVIATE FROM ANY OF THE DETAILS SHOWN HEREON. COPYRIGHT THOMAS & BETTS CORPORATION. ALL RIGHTS RESERVED. PROPRIETARY AND CONFIDENTIAL.

CATALOG NUMBER	TRADE SIZE	OUTSIDE DIAMETER WITH PVC	WALL THICKNESS WITH PVC	COLOR THREAD PROTECTOR
ELL1/2	1/2 [16]	.920 [23.4]	.144 [3.65]	BLACK
ELL3/4	3/4 [21]	1.130 [28.7]	.147 [3.73]	RED
ELL1	1 [27]	1.395 [35.4]	.166 [4.21]	BLUE
ELL11/4	1-1/4 [35]	1.740 [44.2]	.173 [4.39]	RED
ELL11/2	1-1/2 [41]	1.980 [50.3]	.178 [4.52]	BLACK
ELL2	2 [53]	2.455 [62.4]	.186 [4.72]	BLUE
ELL21/2	2-1/2 [63]	2.955 [75]	.233 [5.92]	BLACK
ELL3	3 [78]	3.580 [90.9]	.245 [6.22]	BLUE
ELL31/2	3-1/2 [91]	4.080 [103.6]	.255 [6.48]	BLACK
ELL4	4 [103]	4.580 [116.3]	.295 [7.49]	BLUE
ELL5	5 [129]	5.643 [143.3]	.285 [7.24]	BLUE
ELL6	6 [155]	6.705 [170.3]	.306 [7.77]	BLUE

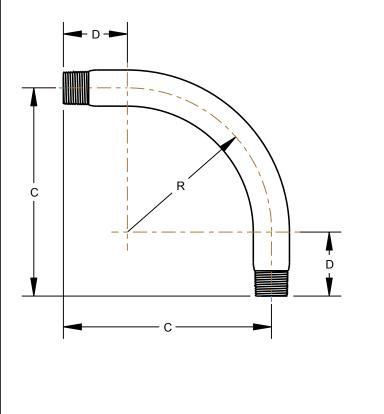


www.tnb.com				Thomas & Betts A Member of the ABB Group
DESCRIPTION:	PVC COATED STANDARD ELBOW			
		SHEET NO: 2 OF 3	rev. no: 1	drawing no: WSD-000552

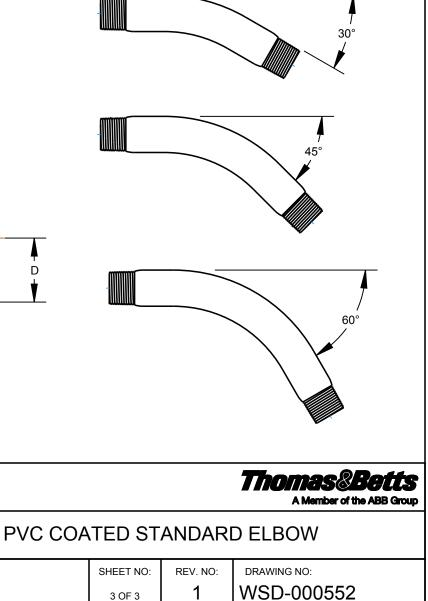
THIS DRAWING IS INTENDED FOR DESCRIPTIVE PURPOSES ONLY. AND THE RIGHT IS RESERVED TO DEVIATE FROM ANY OF THE DETAILS SHOWN HEREON. COPYRIGHT THOMAS & BETTS CORPORATION. ALL RIGHTS RESERVED. PROPRIETARY AND CONFIDENTIAL.

CATALOG NUMBER	TRADE SIZE	RADIUS "R"	OFFSET "C"	STRAIGHT END "D"
ELL1/2	1/2 [16]	4.00 [101.60]	6.00 [152.40]	2.00 [50.80]
ELL3/4	3/4 [21]	4.50 [114.30]	6.50 [165.10]	2.00 [50.80]
ELL1	1 [27]	5.75 [146.05]	8.00 [203.20]	2.25 [57.15]
ELL11/4	1-1/4 [35]	7.25 [184.15]	9.50 [241.30]	2.25 [57.15]
ELL11/2	1-1/2 [41]	8.25 [209.55]	11.00 [279.40]	2.75 [69.85]
ELL2	2 [53]	9.50 [241.30]	13.00 [330.20]	3.50 [88.90]
ELL21/2	2-1/2 [63]	10.50 [266.70]	14.00 [355.60]	3.50 [88.90]
ELL3	3 [78]	13.00 [330.20]	16.50 [419.10]	3.50 [88.90]
ELL31/2	3-1/2 [91]	15.00 [381.00]	20.75 [527.05]	5.75 [146.05]
ELL4	4 [103]	16.00 [406.40]	21.75 [552.45]	5.75 [146.05]
ELL5	5 [129]	24.00 [609.60]	31.00 [787.40]	7.00 [177.80]
ELL6	6 [155]	30.00 [762.00]	39.00 [990.60]	9.00 [228.60]

OFFSET "C" APPLICABLE ONLY TO 90° ELBOW.



www.tnb.com DESCRIPTION:



THIS DRAWING IS INTENDED FOR DESCRIPTIVE PURPOSES ONLY. AND THE RIGHT IS RESERVED TO DEVIATE FROM ANY OF THE DETAILS SHOWN HEREON. COPYRIGHT THOMAS & BETTS CORPORATION. ALL RIGHTS RESERVED. PROPRIETARY AND CONFIDENTIAL.