

SPECIFICATION FEATURES

A ··· Frame

Hot dipped galvanized 20 Gauge steel frame with integral 1/2" plaster lip. Plaster lip has centerline notches for consistent alignment of units. Lip allows quick installation in drywall or wet plaster ceilings.

B...Housing

22 Gauge steel housing allows for heat dissipation. Housing interior is matte black to provide a visually dark interior. Platforms are shipped with overspray protector installed in aperture.

C Adjustability

Removable lamp adjustment mechanism provides up to 45° tilt and 361° rotation and locks into any aiming position. Translating center beam optics maximize light output. Mechanism features hot aiming capability, indicator marks to ensure consistant aiming for multiple units and tooless locking for both rotation and elevation. Unit is relamped without unlocking adjustments. Elements are keyed for proper insertion. Adjustment mechanism can be removed through the aperture for maintenance from below.

D···Lens

Soft focus lens standard for smooth beam patterns. Up to two filter media can be used which are retained in position during relamping.

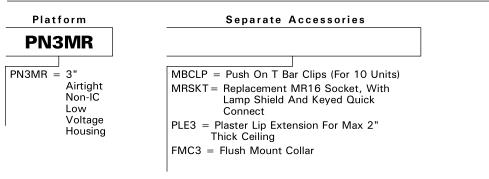
E ···Socket

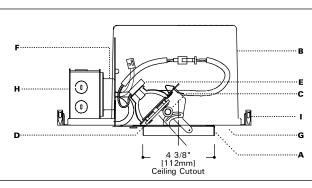
GX5.3 base for Bi-pin MR16 lamps. Back light shield keeps interior of fixture dark.

F....Transformer

Truvolt^{*} toroidal transformer with dual-output taps for proper 12.0V operation. Dimmer tap compensates for inherent voltage loss from dimmers, resulting in 30% more lumens than traditional laminated transformers. Toroidal design, with 90% or greater efficiency, features a rolled one-piece continuous core of M3 grade grain oriented silicon steel complete with an integral thermal to protect against overheating and ensure quiet operation. For dimming, use dimmers rated for electromagnetic transformers. **Transformer is war-**

ORDERING INFORMATION





ranted for 5 years and is serviceable from below ceiling.

Note: If a dimming system is operated for construction lighting in its "shunt" mode, i.e. bypassing the dimmer modules, for an extended period of time, fixtures with the dual-tap toroidal transformer should be operated on the "Switched Fixture" output until the dimmers are in use. Operating fixtures on the "Dimmed Fixture" output with a full 120v input for an extended period will overdrive the lamp and cause shortened lamp life.

G....Gaskets

Closed cell gaskets provide Air tight installation without caulking of aperture. Unit is Air tight without Element installed.

H...Junction Box

18 cubic inches, listed for 4#12 AWG or 6#14 AWG 90° C additional feed through conductors, has three 1/2 inch pryouts.

I…Bar Hangers

No Flex[®] bar hangers shipped with platform. Hangers are captive and feature set screws to provide positive horizontal locking. Bars span up to

provide positive norizontal locking. Bars span up to 22.5" for 24"o.c. spacings of wood, engineered wood and steel frame joists. Nailess barb and locator lip provide consistent installation height. For installation in T-bar ceilings order accessory MBCLP.

J...Codes

Thermally protected, IP labeled.Unit is airtight and exchanges less than 2.0 CFM with the plenum at a pressure of 75 pascals. Insulation must be kept three inches away from fixture sides and none on top as to entrap heat.

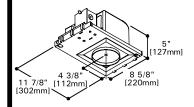
K ··· Labels

UL and cUL listed, standard damp label, wet listed with specific elements, IBEW union made. Installation instructions included with every unit.

PN3MR

71W MR16

3" NON-IC LOW VOLTAGE PLATFORM



ENERGY DATA

120V Input			
Lamp	Input	Operating	
Watts	Watts	Current	
20	23	.19	
35	41	.34	
37	42	.35	
42	47	.39	
50	57	.48	
65	70	.58	
71	77	.64	
75	81	.68	

DOWNLIGHT

	COMPLETE FIXTURE =	PLATFORI	M + ELEMENT
٨	MR16 ¹ (71W maximum)		
\square	50° Cutoff Reflector	PN3MR	E3MR_
A	50° Cutoff Baffle	PN3MR	E3MRBB
\square	1 1/4" Downlight Pinhole	PN3MR	E3DNPIN

WALL WASH

COMPLETE FIXTURE = PLATFORM + ELEMENT

Lensed MR¹ (71W maximum)

Å

SHOWER/LENSED

Lensed Wall Wash PN3MR E3LWW_



	COMPLETTE FIXTURE =	PLATFOR	M + ELEMENT
8	MR16 ¹ (71W maximum)		
\sum	Slot Cut Reflector	PN3MR	E3SLOT_
	Angle Cut Reflector	PN3MR	E3AA _
	Angle Cut Baffle	PN3MR	E3AABB
Â	Shallow Angle Cut Reflector	PN3MR	E3AA20_
8	MR16 ¹ (71W maximum)		
XI	1 1/4"	PN3MR	E3PIN
	2" Adjustable Pinhole	PN3MR	E3PIN LARGE
	2" Adjustable Pinhole with Radius Edge	PN3MR	E3PINRD
	2" Oval	PN3MR	E3PIN OVAL
	MR16 ¹ (71W maximum)		
-KZ	SUPER ADJUSTABLE 15° - 75°	PN3MR	E3SA

-			
	COMPLETE FIXTURE =	PLATFORM	+ ELEMENT
× 4	Adjustable MR ^{1, 2} (71W maximum)		
XI	Wet Location Angle Cut Reflector	PN3MR	E3AASR_
	Wet Location 2" Adjustable Pinhole (42	PN3MR W Max.)	E3AASRPIN
<u>A</u>	Downlight MR ^{1, 2} (71W	maximum)	
	Wet Location 50° Cutoff Reflector	PN3MR	E3SR_

ORDERING INFORMATION

E-3SA is painted white, other finishes are B or RAW.

Note: All finishes are not available for all units. Consult individual specification sheets for further information.

All elements come with a white, removable die-cast flange ring. For alternatives, add appropriate flange code to the end of your unit number.

Note: Self flange is not available on baffles, pinholes or E-3SA.

OPTIONS

Finishes	Custom Finishes	Flanges
C = Clear	K = Cognac	Blank = Matte white die-cast
BB = Black Baffle	KH = Cognac	flange ring, removable for
H = Haze	Haze	field painting
WB = White	CC = Chocolate	SF = Self Flange
Baffle	CCH = Chocolate	RAW = Raw Cast Ring
G = Gold	Haze	SFWF = Self Flange Painted
WMH = Warm	GP = Graphite	White
Haze	GPH = Graphite	Pinhole Finishes
B = Black	Haze	BLANK = White with black
W = Gloss White		occulus
Paint		W = White with white occu-
MW = Matte		lus
White		POL = Polished aluminum
		with black occulus
		SAL = Satin aluminum with
		black occulus
		RAW = Raw die cast with
		black occulus

Note: Specifications and Dimensions subject to change without notice.

Visit our web site at www.cooperlighting.com

1. For Remote Transformer order P3MR-REMOTE (Transformer not included) 2. Wet listed.



Customer First Center 1121 Highway 74 South Peachtree City, GA 30269 770.486.4800 FAX 770 486.4801 ADI042570 Cooper Lighting 5925 McLaughlin Rd. Mississauga, Ontario, Canada L5R 188 905.507.4000 FAX 905.568.7049